
Financial Restructuring Board for Local Governments Meeting November 19, 2013

Located in Oswego County

 Population of 11,896 as of the 2010 Census – 46th largest city out of 61 cities in the State outside of New York City

 2012 Expenditures of \$24.7 million (all funds, including transfers) – ranks 41st of cities in the State outside of New York City

 Automatically considered a Fiscally Eligible Municipality because of Average Full Value Property Tax Rate



 From 2010 to 2012, General Fund Total Fund Balance as a Percentage of Expenditures fell from 14% to 6%

 At the end of 2012, the City had a General Fund balance of \$933,255, of which \$300,000 is appropriated in their 2013 adopted budget

 Rated Baa2 by Moody's, which is two steps above "junk bond" status

 Had an operating deficit as a percentage of expenditures (combined funds) of 4.0% in 2010, 1.9% in 2011, and 1.4% in 2012

- Exhausted more than 70 percent of constitutional tax limit as of 2012
- Child poverty rate of 29.0% compared to the typical city's child poverty rate of 24.3%

Median household income of \$34,593 – compared to the typical city's median household income of \$38,699

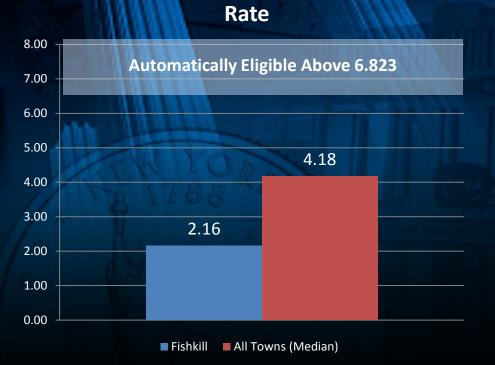
Located in Dutchess County.

 Population of 22,107 as of the 2010 Census – 69th largest town out of 932 towns in the State and 4th largest town in the County

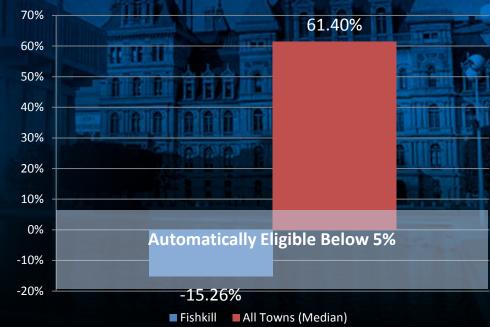
2012 Expenditures of \$13.8 million (all funds with other uses)
– ranks 86th of towns in the State

 Automatically considered a Fiscally Eligible Municipality because of Average Fund Balance Percentage

Average Full Value Property Tax



Average Fund Balance Percentage



 2012 General Fund Total Fund Balance as a Percentage of Expenditures was -2.5% - an improvement from -30.1% in 2011

 A negative fund balance exists when liabilities (such as payments owed) exceed assets (such as cash and incoming revenues)

 Rated Baa3 by Moody's, which is one step above "junk bond" status

Increased property tax levy 24.2% from 2012 to 2013

 Had an operating deficit as a percentage of expenditures (combined funds) of 11.0% in 2010, but had surpluses of 2.4% in 2011, and 13.4% in 2012

 Child poverty rate of 3.8% - compared to the typical town's child poverty rate of 12.3%

 Median household income of \$78,651 – compared to the typical town's median household income of \$52,047

Financial Restructuring Board for Local Governments Meeting November 19, 2013